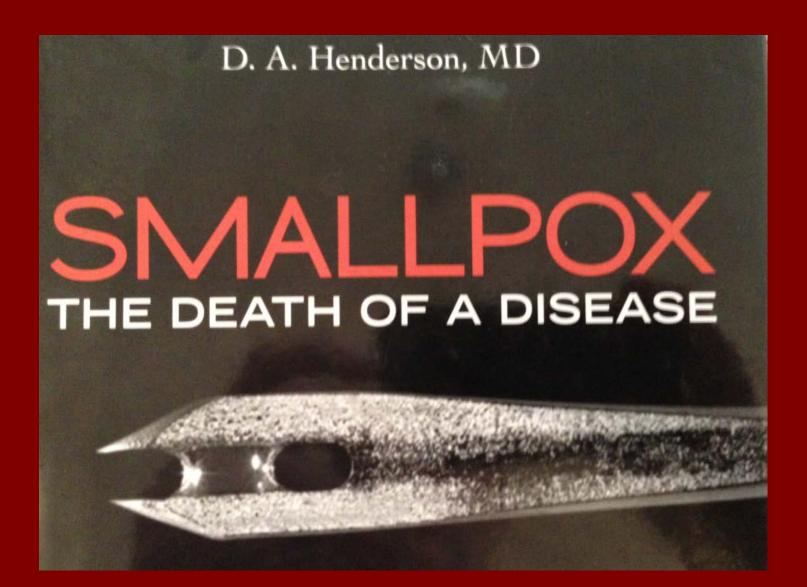
### Smallpox Recognition and Vaccination

Daniel R. Lucey, MD, MPH
Georgetown University Medical and Law Centers
Senior Scholar, O'Neill Law Institute for Global Health
Hong Kong Centre for Health Protection
Feb. 17, 2017

### 5 Key Points: Smallpox and the Vaccine

- Smallpox is caused by <u>variola</u> orthopoxvirus.
- Last natural case was in 1977. No animal reservoir.
- The virus exists in one lab in the US & one in Russia
- Thus, even ONE case today is a PUBLIC HEALTH EMERGENCY (due to either lab error or bioterror).
- The smallpox vaccine uses a different virus "<u>vaccinia</u>".
   Thus, the VACCINE can NEVER CAUSE SMALLPOX.

### Bifurcated Needle with a Drop of Smallpox Vaccine (Bookcover by DA Henderson 1928-2016)




### Dr. D.A. Henderson: "Smallpox Vaccination" Washington Hospital Center: Jan 22, 2003



# 2002-2003: Smallpox Vaccine Trainings by Washington DC Department of Health



## Smallpox & Smallpox Vaccine Educational Community Guide for Washington DC Area



# The DAY ONE Scenario For Planning and Preparedness

- Pre-Event (1st case) Planning and
- Post-Event (after 1<sup>st</sup> case) Planning

•What to do given a single patient with smallpox anywhere in the world?

A reasonable test for 'Are We Prepared?'

### First DC volunteer vaccinated by DC Department of Health: 3 March 2003



### Vaccinating initial 40 Health Care Workers: Washington DC Department of Health 20 March 2003



# Smallpox Vaccination Training 2002-2003 Washington DC-Virginia-Maryland Region

- Departments of Health
- Hospital Association
- Medical Society of DC.
- Media interviews & discussion.

 Use of bifurcated needle & risks/benefits of vaccination. Certification card given (see photo).

### DISTRICT OF COLUMBIA

Daniel Lucey, M.D.

Is Designated by the Department of Health as

#### SMALLPOX IMMUNIZATION TECHNICIAN

Date: November 2002

Expires: November 2004

Tracking No.: 0185

\* \* \*

Chief Medical Officer

# Smallpox: Clinical Recognition

- Key references (see photos & timeline following):
- WHO smallpox website: http://www.who.int/csr/disease/smallpox/en/
- US CDC smallpox website: https://www.cdc.gov/smallpox/

### 4 Key Points for Clinicians

Incubation period: 7-17 days.
 (except shorter for rare hemorrhagic form).

 Diagnosis: Clinical criteria e.g., WHO or US CDC algorithm, then lab tests.

Therapy: No antiviral drugs FDA-licensed

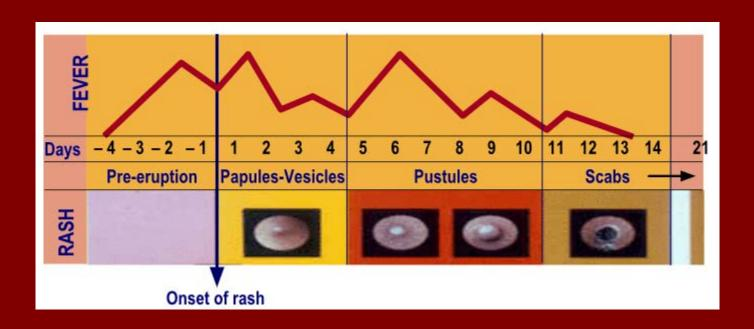
Prevention: Vaccination. Avoid Exposure.

## WHO IHR (2005) Definition of Confirmed Case of Smallpox Must Be Reported to WHO

- "Confirmed case of smallpox
- An individual of any age presenting with acute onset of fever (≥38.3°C/101°F), malaise, and severe prostration with headache and backache occurring 2 to 4 days before rash onset; and
- Subsequent development of a maculopapular rash starting on the face and forearms, then spreading to the trunk and legs, and evolving within 48 hours to deep-seated, firm/hard and round well-circumscribed vesicles and later pustules, which may become umbilicated or confluent; and
- Lesions that appear in the same stage of development (i.e. all are vesicles or all are pustules) on any given part of the body (e.g. the face or arm); and
- No alternative diagnosis explaining the illness; and
- Laboratory confirmation". (Source: WHO smallpox website Feb. 2017).

# Smallpox: Clinical Recognition

 WHO Smallpox Website: Febrile prodrome then evolving rash with lesions in same stage:



### Day 5 of Smallpox (top) Rash -vs-Chickenpox (bottom) Rash (wно)



# Smallpox Lesions: Palms and Soles (WHO)

Pocks are usually present on the palms of the hands and on the soles of the feet.



### Ordinary Smallpox (Variola major): US CDC website for clinicians

### Ordinary Smallpox



Male smallpox patient with lesions on upper body, arms, face, and neck. Source: CDC's Barbara Rice.

### Transmission of Smallpox (Variola Virus): Begins with onset of Fever (before Rash)

- "Human-to-human transmission of variola virus occurs by inhalation of large, virus-containing airborne droplets of saliva from an infected person.
- Infectious virus particles are released from the sloughing off of oropharyngeal lesions.
- Smallpox patients are considered infectious from the time the first oropharyngeal lesions appear, throughout the course of the disease, until the last scab falls off the body." (Source: US CDC smallpox website).

### If Widespread Smallpox Aerosol Attack, Remember: Short Incubation of Hemorrhagic Form & Risk in Pregnancy

 Hemorrhagic smallpox 240 cases: Rao AR. <u>J Indian Med Assoc</u> 1964 (Sept 1); 43:225-229. Mean of 6 days from

onset of febrile prodrome to death...

- Current US (CDC) protocol
   to identify smallpox is NOT designed to
   identify hemorrhagic smallpox..a rare
   form sometimes see during pregnancy.
- Photo here from US CDC website:----

#### Hemorrhagic Smallpox



Late hemorrhagic-type smallpox in a young woman, showing bleeding in base

### Tissue Culture Derived Vaccine Licensed by Food and Drug Administration (FDA) in 2007

- The same Vaccinia virus is used in this "ACAM 2000" vaccine as in the traditional "DryVax" vaccine (Note: the DryVax vaccine no longer available in USA as of 2009).
- No foreign (animal) proteins due to use of tissue culture.

 Can "surge" vaccine production faster using cell culture in the event of emergency need to produce vaccine quickly.

## Smallpox Vaccine Use in Postevent: 2015 US CDC 34-Page Guidance

- Peterson,B and Damon I.et al. Clinical Guidance for Smallpox Vaccine Use in a Postevent Vaccination Program. MMWR Recommendations Reports 2015 (Feb 20); /64 (RR02): 1-26. (3 Vaccines in <u>US Stockpile</u>).
- 1) ACAM2000: tissue culture derived (Vero cells).
- 2) Imvamune: Requires 2 doses at 0 and 4 weeks for persons never vaccinated (1 dose if prior vaccination). Indications notably for persons with atopic dermatitis and HIV/AIDS CD4 < 200.</li>
- 3) APSV (Aventis Pasteur Smallpox Vaccine): Liquid calf-lymph vaccine frozen since 1956-57.

# Smallpox Vaccine Use in Postevent: 2015 US CDC 34-Page Guidance

- Detailed Guidance on:
- 1) Which vaccine to use when, and
- 2) Contraindications (e.g., atopic dermatitis, immunodeficiency, age < 1, pregnancy), and</li>
- 3) Potential adverse events (incl. myopericarditis seen in 2002-2003, and multiple others well-documented reactions progressive vaccinia, postvaccinial encephalitis, eczema vacciniatum, ocular vaccinia, generalized vaccinia, others.

## ACAM2000 Vaccine: Only FDA-Licensed Smallpox Vaccine in the USA

- Administered as 1 dose by percutaneous route using 15 jabs with bifurcated needle (see needle & demonstration)
- Must see at least one drop of blood to have confidence vaccine will be effective and produce a "take" i.e., a vesicle or pustule 6-8 days after vaccination.
- Sometimes Severe and Life-threatening Adverse Events estimating to be similar to traditional "DryVax" vaccine.

### Thank you!

Questions and Comments.

- Daniel R. Lucey MD, MPH
- Email: <a href="mailto:DRL23@Georgetown.edu">DRL23@Georgetown.edu</a>
- Daniel.Lucey8@gmail.com